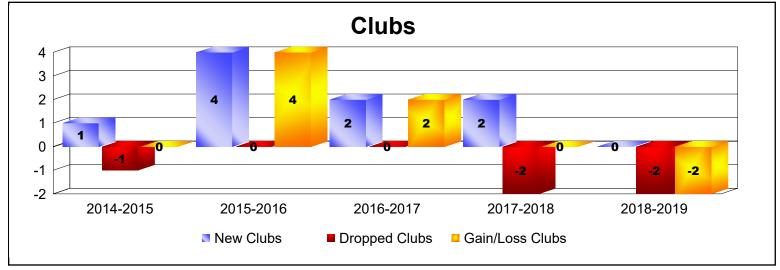
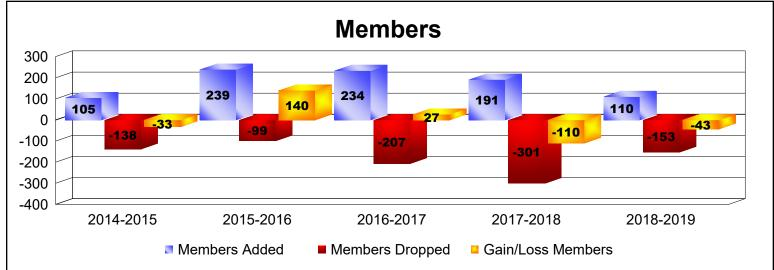
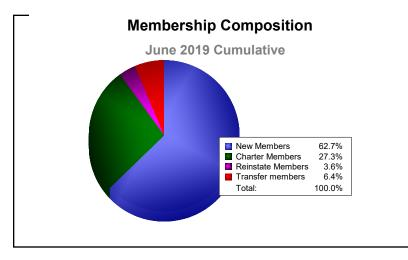
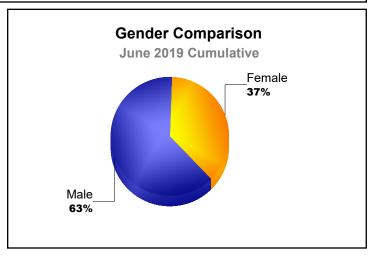
District 20 R1 As of June 2019 Cumulative

Year	New Clubs	Dropped Clubs	Gain/ Loss Clubs	New Members	Charter Members	Reinstate Members	Transfer Members	Total Member Added	Total Members Dropped	Gain/ Loss Members
2014-2015	1	-1	0	67	28	3	7	105	-138	-33
2015-2016	4	0	4	106	113	17	3	239	-99	140
2016-2017	2	0	2	77	133	17	7	234	-207	27
2017-2018	2	-2	0	112	72	6	1	191	-301	-110
2018-2019	0	-2	-2	69	30	4	7	110	-153	-43
Average	2	-1	1	86	75	9	5	176	-180	-4









MBR0065 Page 1 of 1 10/23/2019 1:29:22PM